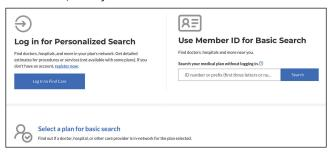


PROVIDER SEARCH INSTRUCTIONS



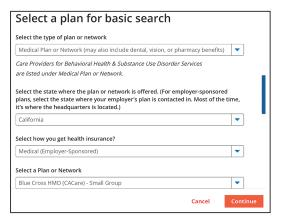
https://www.anthem.com/find-care/

1. Click on Select a plan for basic search. For members, enter your ID number in the Use Member ID for Basic Search.



2. Click the type of Care > State > type of plan (Medical (Employer-sponsored)) > and then choose the plan > Continue. Below is the list of the networks. Plan type (all listed under Medical Employer – Sponsored):

HMO – Blue Cross HMO (CACare) – Small Group Select HMO – Select HMO Priority Select HMO – Priority Select HMO Vivity HMO - Vivity HMO PPO – Prudent Buyer PPO/EPO Select PPO – Select PPO



3. Enter City, County or Zip code > search by doctor name or specialty



You can also search by Care Provider



5. To print a directory, click on the print Icon or to Email click on the email icon.

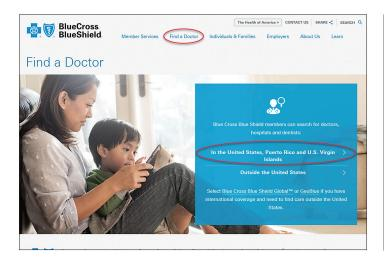


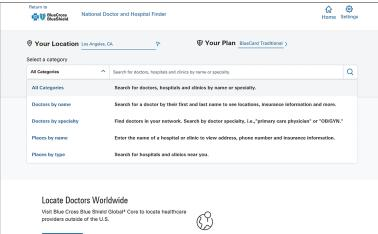


PROVIDER SEARCH INSTRUCTIONS



https://www.bcbs.com/find-a-doctor





Step by Step Instructions

- 1 At the top of the page, click "Find a Doctor," followed by "In the United States, Puerto Rico and U.S. Virgin Islands."
- 2. Choose your location using ZIP code or city name and state. Click "Select a Plan," then enter the first three letters or numbers of your member ID (if available). If not, click "Or, select by plan name."
- 3. Use the search box to find the name of your plan, or browse the list of plans below. If browsing the existing list, select "BlueCard Traditional" and return to the main search page.
- 4. Select the appropriate category and type in keywords for doctors or facilities, then click the magnifying glass to search. Alternatively, click "Advanced Search" to bring up additional filtering options.